















✓ EFFICIENT ✓ LIGHTWEIGHT ✓ POWERFUL

PERMANENT MAGNET DC ELECTRIC MOTORS

# LIGHT **WEIGHT**

13kg Weight

### **EFFICIENT**

Up to 93% efficiency

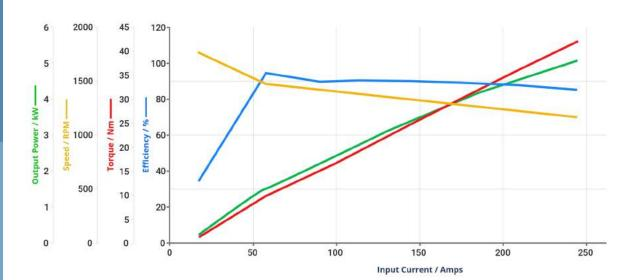
# **MOTORS** LEM-240

The LEM-240 is an 12 pole axial gap DC brushed motor suitable for a range of applications.

- Simple electronic control
- Long brush life
- Interchangeable shaft
- **Rugged Construction**
- CE Marked
- Ip20 rating
- Speed proportional to voltage



### Typical Technical Data Curve:



# **RELIABLE**

Limited moving parts

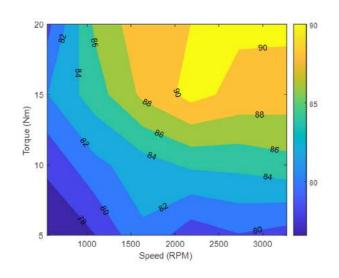
# **ECO FRIENDLY**

No emissions No fuel

#### **POWERFUL**

24v to 72v

# **LOW COST**



# **Motor Applications:**





Motorcycles



Vehicles & Go-Karts



Large Marine



# MOTORS | LEM-240 |

The LEM-240 is an axial gap DC brushed motor suitable for traction and industrial applications.









Vehicles

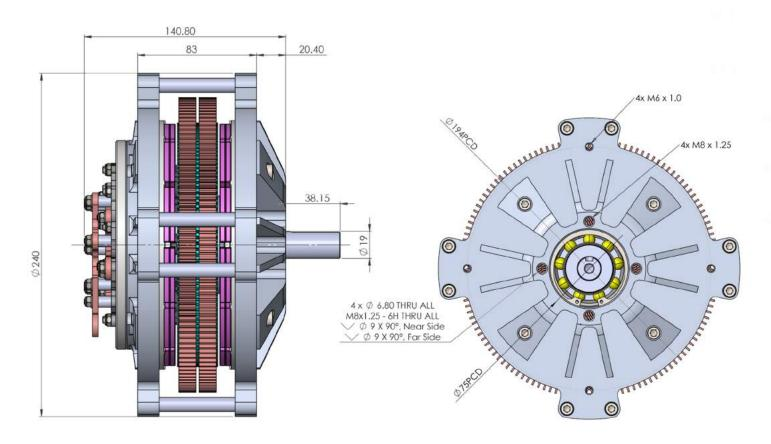




Robotics	Tr
----------	----

obotics	Traction	Industrial

	No load Current	Torque Constant	Speed Constant	Armature Resistance DC	Armature Inertia	Peak Power	Peak Efficiency	Peak Current	Rated Power	Rated Speed	Rated Voltage	Rated Current	Rated Torque
Motor	Α	Nm/A	Rpm/V	mΩ	Kgm^2	KW	%	A	kW	Rpm	V	Α	Nm
D131 24V	8	0.21	40	12.41	0.0327	7.78	90	360	6.29	970	24	300	61.9
D131 48V	8	0.21	41	12.41	0.0327	15.72	91	360	12.90	1990	48	300	61.9
D131 72V	8	0.21	43	12.41	0.0327	24.11	93	360	19.84	3060	72	300	61.9



**Additional** Information: All Lynch motors come with a 2 year warranty and are fully tested before delivery to our customer. Each motor is built to order in our UK factory by our skilled team, lead times for orders are dependent on volume and current order book, please ask for a production time frame when ordering. We are happy to discuss your application requrements with you, any recommendations

